GROUP HULL

1.00

 \bigcirc

. `O

0

.

.

HULL

•

CONTENTS

										Page
								6		
DRIVERS SEAT		•••			•••		••••			н6
FLOOR PLATES AND COVERS			•••	•••	•••		•••	•••		HL
HULL FITTINGS		•••	•••							H1
Drivers Hatch and Visor	•••		•••	•••					••••	H2
Engine Cover Assembly	•••			•••			•••	••••		H1
INDIVIDUAL SEAT	•••		•••		••••					не
ROOF COVER AND FITTINGS	•••	•••	•••		••••					H5
WINGS AND FITTINGS	•••	•••	•••			••••	•••	••••		H5

	STRATIONS TEXT DOI		NECESSARILY	<u>I INC</u>	LUDE ALL	THE	ITEMS	REFERENCED)				Plate
BODY AND	FLOOR	PLATES	•••			•••		•••	•••			Ht
DRIVERS	SEAT	8 e		•••	••••							#3
GUNNERS	SEAT			•••								H4.
GUINERS	SEAT		••••	•••	••••	•••	•••			•••		35
PERISCOPE	VISOR	•••		•••							••••	112

No.	Catalogue Number	Th		No.	Plate	Drawing	11
Item	Catarogue Mumber	Item Name	Item Description	Off		No.	Remarka
1 2	LV6HT1/3t20-99-800-9352	HULL - BEARING, SLEEVE	0.5025 in. id x 0.6270 in. od				
3	LV9ASC/2510-99-815-6221	NUT, SQUARE	x 1 in. lg UNF, steel, 3/8 in.	3 36		FV 50271	
4	LV9ASC/2510-99-815-6222 G1/GA 19402	CAGE, SQUARE NUT NUT, PLAIN, WELDING	steel, 3/8 in. no.10 x 0.6 in. with ferrule	36 5		FV50272	
ē	G1/GA 19403	NUT, PLAIN, WELDING	UNF, 1/4 in. x 1/2 in. with ferrule	6			
7	G1/GA 19404	NUT, PLAIN, WELDING	UNP, 1/4 in. x 1 in. with				
8	G1/GA19408	NUT, PLAIN, WELDING	ferrule UNF, 5/16 in. x 29/32 in.	1			
9	G1/GA 19409	NUT, FLAIN, WELDING	with ferrule UNF, 5/16 in. x 1 in. with	12	1		1
10	G1/GA 19410	NUT, PLAIN, WELDING	ferrule UNF, 5/16 in. x 1+1/8 in.with	7			
11	G1/GA 19411	NUT, PLAIN, WELDING	ferrule UNF, 3/8 in. x 45/64 in.with	3			
12	G1/5307-99-943-4220	STUD, WELDING	ferrule UNF, 1/4 in. x 1/2 in.	8			
	G1/5307-99-943-4221 G1/5307-99-943-4205	STUD, WELDING STUD, WELDING	UNF, 1/4 in. x 5/8 in. UNF, 5/16 in. x 1/2 in.	4			¥
15	G1/5307-99-94 3-4206	STUD, WELDING	UNF, 5/16 in. x 5/8 in.	32 9			· · · ·
16 17	G1/5307-99-943-4207 G1/5307-99-943-4211	STUD, WELDING STUD, WELDING	UNF, 5/16 in. x 3/4 in. UNF, 5/16 in. x 1-1/4 in.	50			1
18	G1/5307-99-945-4226	STUD, WELDING	UNP, 3/8 in. x 3/4 in.	4			
	G1/5307-99-943-4227 G1/5307-99-943-4231	STUD, WELDING STUD, WELDING	UNF, 3/8 in. x 7/8 in.	4			
21	61/5307-99-943-4240	STUD, WELDING	UNF, 3/8 in. x 1-3/8 in. UNF, 1/2 in. x 1 in.	8			
22	61/3432-99-120-8201	FERRULE, PROJECTION WELDING	ceramic, 0.26 in. id x 0.46 in. od x 0.40 in. h	88			
23	G1/3432-99-120-2297	FERRULE, PROJECTION WELDING	ceramic, 0.33 in. id x				
24	G1/3432-99-120-8202	PERRULE, PROJECTION WELDING	0.56 in. od x 0.39 in. h ceramic, 0.39 in. id x	95			
25	G1/3432-99-120-8204	PERRILE, PROJECTION WELDING	0.68 in. od x 0.46 in. h ceramic, 0.52 in. id x	20			
26			0.83 in. od x 0.48 in. h	8	н		1
27 28	LV9ASC/2510-99-815-6405	HULL FITTINGS - COVER ASSEMBLY, ENGINE		1	1	FV 59198)
29	G1/5310-99-120-2521	WASHER, LOCK	steel, int, flat, zinc	16			2
30	LV9ASC/5305-99-815-6266	SCREW, SET	uNF, steel, hex hd, 60 deg x) Cover)) toin <u>al</u>)
31	LV9ASC/2510-99-815-6407	COVER, ENGINE HATCH	0.26 in. lg,3/8 in. x i in. rh	16 1	1	FV51219 FV59200	P 3
32 33	LV9ASC/2510-99-815-6265 C1/5315-99-942-0385	PIN, HINGE, ENGINE HATCH PIN, COTTER, SPLIT	rh steel, phosphated, 3/4 in.	1		FV51206	
34	LV9ASC/2510-99-815-6265	COVER, ENGINE HATCH	dia x 1-1/2 in. 1g 1h	1		-	<u> </u>
35	LV9ASC/2510-99-815-6224	PIN, HINGE, ENGINE HATCH	11 11	1	2	FV 59199 FV 50289	{ =
36	G1/5315-99-942-3566	PIN, GROOVED, HEADLESS	stael, GP1, phosphated,				1
37	LV9ASC/2510-99-815-6343	CATCH ASSEMBLY, ENGINE	1/8 in. dia x 7/8 in. 1g	14		FV55126	
38 39	LV9ASC/5310-99-815-6338 LV9ASC/5305-99-815-6449	WASHER, LOCK BOLT, SHOULDER	steel, double coil, 1/2 in.	- Ŭ		FV52169	(Used (on
40	LV9ASC/FV50288		UNF, steel, sq, extended, 3/8 in. x 1 in.	4		FV 50285	ulc 1
41	G1/5305-99-941-6550	SCREW, MACHINE SCREW, MACHINE	UNF, steel, her hd, zinc	8			1 AUC 2
42	G1/5310- 99- 120-2521	WASHER, LOCK	coated, 3/8 in. x t in. steel, int, flat sinc	8	3		Catch
43	G1/5310-99-941-0926	NUT, PLAIN, HEXAGON	coated, 3/8 in. UNF, steel, zinc coated,	8			{ to hatch
μ.	LV9ASC/2510-99-815-6409	LOUVRE ASSEMBLY, ATR	3/8 in.	8		73750 04 F	p į
45	LV9ASC/2510-99-815-6221	NUT, SQUARE	UNF, steel, 3/8 in.	12	4	FV59215 FV50271	5
46 47	LV9ASC/2510-99-815-6222 G1/5310-99-120-2521	CAGE, SQUARE NUT WASHER, LOCK	UNP, steel, 3/8 in. steel, int, flat, zinc	4		FV 50272	l, }
-8	G1/5305-99-941-0540		coated, 3/8 in.	8			{ Lourre { to
		SCREW, MACHINE	UNF, steel, hex hd, zinc coated, 3/8 in. x 7/8 in.	8			{ hull }
49 50	LV9ASC/2510-99-815-6459 LV9ASC/2510-99-815-6407	COVER ASSEMBLY, ENGINE COVER, ENGINE HATCH		1		FV59579	ľ ž
51	LV9ASC/2510-99-815-6265	PIN, HINGE, ENGINE HATCH	rh rh	1		FV59200 FV51206	Used
52	G1/5315-99-942-0385	PEN, COTTER, SPLIT	steel, phosphated, 3/4 in.dia) on Mici/
53	LV9ASC/2510-99-815-6265	COVER, ENGINE HATCH	x 1-1/2 in. 1g lh	1	2	FV 59199)Mk 2/3) and
55	LV9ASC/2510-99-815-6224 G1/5315-99-94-2-3566	PIN, HINGE, ENGINE HATCH PIN, GROOVED, HEADLESS	1h	1		FV 50289	Mic 2/6
			steel, GP1, phosphated,1/8 in dia x 7/8 in. 1g	1			}
劉	LV9ASC/2510-99-815-6343 LV9ASC/5310-99-815-6338	CATCH ASSEMBLY, KNGINE WASHER, LOCK		6		FV55126	{
56 57 59 59 59	LV9ASC/5305-99-815-6449 LV9ASC/F V 50288	BOLT, SHOULDER SCREW, MACHINE	steel, double coil, 1/2 in. UWF, steel, sq extended, 3/8in x 1in.	6		FV 52169 FV 50285	}
"	LIT JADU/ F Y 50288	SCREW, NACHINE		12			<u> </u>

 \bigcirc

1

с '0

82							
Item No.	Catalogue Number	Iton Name	Itam Description	No. Off	Piste Ref.	Drawing No.	Remarks
1		HULL FITTINGS - Contá			HIS		
2	61/5305-99-941-6550	COVER ASSEMBLY, ENGINE -Contd SCREW, MACHINE	UNP, steel, her hd, minc				
-	G1/5310-99-120-2521	WASHER, LOCK	ocated, 3/8 in. : 1 in. steel, int, flat, sinc	12	3		Catch
	¢1/5310-99-941-0926	NUT, PLAIN, HEXAGON	coated, 3/8 in.	12			(to (Usedon) (Hatch (Mk 1/1)
	LV9ASC/2510-99-815-6458		UNF, steel, sine costed, 3/8 in.	12			$\begin{cases} \frac{10 \text{ km}^2}{2} \\ \text{and} \end{cases}$
7	LV9ASC/2510-99-815-6221	LOUVRE ASSEMBLY, AIR NUT, SQUARE	UNP, steel, 3/8 in.	1 12	4	PV50271	10 ± 2/6
	LV9ASC/2510-99-815-6222 G1/5310-99-120-2521	CAGE, SQUARE WASHER, LOCK	UNF, steel, 3/8 in. steel, int, flat, sinc	4		PV50272	}Lawre
10	G1/5305-99-941-0540	SCREW, MACHINE	coated, 3/8 in. UNF, steel, her hd, sinc	8			to hull
	LV9ASC/2510-99-815-6178 LV9ASC/2590-99-815-7351	DOOR, HATCH, VEHICULAR LID ASSEMBLY, SPARE WHEEL CARRIER	coated, 3/6 in. x 7/8 in. carrier spars wheel	8	5))
	LV6MT14/5310-99-910-7654	NUT, WHEEL STUD	UNF, steel, Cd plated, 5/8 in.	1		PV11324	
15	LV9ASC/2510-99-815-6477 G1/GA 19479	DOOR, HATCH, VEHICULAR STUD, WELDING	auriliary container UNF, steel, 3/8 in. x 1 in.	1 8		17759634	
	LV9ASC/2510-99-815-6351	HANDLE ASSEMBLY, RELEASE ESCAPE DOOR		2		ZV 55423	
	G1/GA50552	PIN, GROOVED, HEADLESS	steel, GP4, 7/16 in. dia r 1-5/8 in. 1g	4			Handle hinge
	G1/5315-99-942-3597	PIN, GROOVED, HEADLESS	steel, phosphated, GP1, 1/4 in. dia x 1-1/2 in.lg	4			Handle stop
	LV9ASC/2510-99-104-4425 LV9ASC/2510-99-815-6389	CHAIN, ASSEMBLY, SINGLE LEG CROSS TUBE ASSEMBLY, ENGINE	steel, 12 5%G x 6-1/4 in.15	2			
	LV9ASC/2530-99-815-6387	COMPARIMENT BRACKET, EYE, ROTATING SHAFT	rh	1		17758585 17758583	ł ł
	LV9ASC/2530-99-815-6388 LV9ASC/2510-99-815-6352	BRACKET, ZYE, ROTATING SHAFT SHIM	<u>lh</u> cross tube bracket	1 88		PV 58 584.	
24	LV9ASC/2510-99-815-6337	PIN, FORK END	cross tube hull	req 2		7755445 F752162	
25	G1/5310-99-941-0864	NUT, PLAIN, HEXAGON	UNF, steel, slotted, sinc coated, 1/2 in.	2			
26	61/5315-99-942-0385	PIN, COTTER, SPLIT	steel, phosphated, 3/32 in. dia x 1-1/4 in. 1g	2			
	LV9ASC/2510-99-815-5412 G1/5310-99-120-2521	COVER, PLATE, ACCESS WASHER, LOCK	steel, int, flat, sinc coated, 3/8 in.	1 20		FV 59272	
29	LV9ASC/5305-99-815-6269	SCREW, SET	UNP, steel, her hd, 60 dag point, 3/8 in. r 1-1/8 in.	20		PV51236	
	LV9ASC/FV51465 LV9ASC/5310-99-815-6314	PLUC, STARTING HANDLE HOLE WASHER, FLAT	Al, 1-21/32 in. id	1		EV51773) Starting
23		COVER PLATE, ACCESS COVER PLATE, ACCESS	rh fuel drain	1		FV55738	
	LV9ASC/2910-99-815-7563	GASIGT	fuel drain	2		PV55730 PV55725	
36	LV9ASC/2510-99-815-6363	COVER PLATE, ACCESS JOINT, COVER, HULL DRAIN	hull drain	5 5		FV55720 FV55718	
37	G1/GA13571	CHAIN	steel, no. 2	aa Por			
	G1/5310-99-120-2521	WASHER, LOCK	steel, int, flat, zinc coated, 3/8 in.	12			}
	G1/5305-99-941-7089	SCREW, MACHINE	UNF, steel, her hd, zinc coated, 3/8 in. x 5/8 in.	42			(Cover to hull
40	LV9ASC/2510-99-815-7423	PLATE, DESILIATION	scout car, 4 x 4, liaison, PV701C	1		PV556 20	YUL 1
41	LV9ASC/2510-99-815-7388	PLATE, DESIGNATION	scout car, 4 x 4, recce.	1		FV55621	MDc 2
	LV9AS2/2510-99-815-6452 G1/5310-99-941-3524	PLATE, DESIGNATION NUT, SELF-LOCKING, HERAGON	Scout car, recce. FV701H UNP, steel, nylon insert, sinc coated, 1/4 in.	1		FV55918	Mk 2/3 Flato to hull
	LV9ASC/2510-99-815-6217 LV9ASC/2510-99-815-6218	CLAMP ASSEMBLY, SPRING SPRING, HELICAL, TORSION	arme concerne 1/4 THe	4		FV 50226	
46	LV9ASC/2510-99-815-6219	PIN, HINCE, CLAMP		1		PV 50227) Centre 2 Lookout
	G1/5315-99-942-3563	PIN, GROOVED, HEADLESS	steal, GP1, phosphated, 1/8 in. dia x 1/2 in. 1g	1			K I
48 49 50	LV9ASC/2510-99-815-6347	DRIVERS HATCH AND VISOR - PAD ASSEMBLY, BROW,			H2	10755190	÷.
	LV9ASC/2540-99-815-6355	DRIVERS BROW PAD ASSEMBLY, DRIVERS		1	1-49	FV 55278	
52 53	LV9ASC/2540-99-810-6801	EROW PAD ASSEMBLT, VISORS PAD, CUSHIONING	side flap drivers hd, rear	2		PV55587 PV687350	
- 1	G1/5305-99-941-6546	SCREW, MACHINE	URP, steel, hax hd, sinc costed, 5/16 in, x 3/4 in.	6	2		3
	G1/GA19171	WASHER, LOCK	steel, flat, int, sinc coated, 5/16 in.	6	3)Pad to flap)hinges
56	¢1/5310-99-941-0925	NUT, PLAIN, HEXAGON	UNF, steel, sinc coated, 5/16 in.	6	· 4		}
<u> </u>					**		·

H2

L.	1		I	1		<u></u>	<u></u>
Item No.	Catalogue Number	Item Name	Item Description	No. Off	Piste Ref.	Drawing No.	Remerks
1 2		HULL FITTINGS - Contd DRIVERS HATCH AND VISOR - Contd	_		H2		
34		EYEBOLT NUT, WING	UNF, steel, 3.075 in. 1g UNF, brass, tin plated,	2	5		8
5	LV9ASC/5315-99-815-6540	PIN, STRAIGHT, SEADED	<pre>//ĉ in. steel, Cd plated, 3/2 in.dia</pre>	2	6) Drivers hatch) to hull
6	G1/5315-99-944-0172	PIN, COTTER, SPLIT	x 1-1/8 in. lg steel, phosphated, 1/16 in.	2	7		B
7 8 9	LV9ASC/2510-99-815-6472 LV9ASC/2510-99-815-634 G1/5306-99-120-2865	DOOR, HATCH, VENICULAR HIMTE, DRIVERC ESCAPE DOOR BOLT, MACMINE	dia x 7/8 in. 1g front hatch 7.F, steel, hox hd, sinc coated, 1/2 in. x	2 1 2	8 9 10	7759628 2755214	
10	LV9ASC/2510-99-815-6228	STRIP ACSEMBLY, HIMPE	1-3/4 in.	6	11		
11	LV9ASC/2510-99-815-6227	SPLASH PIN, HINGE, DRIVERS HATCH		2	12	F750583 FV50580	
12	\$1/5315-99-942-3582	PIN, GROOVED, HEADLESS	steel. 191, phosphated, 3/16 in. dia x 7/8 in 1g	2	13		
13	LV9ASC/5306-99-815-6229	BOLT, "ACHINE	The, stael, og hd, 1/2 in.x 1-19/64 in.	2	ें 12	FV 50584	
14 15		Sachir. Lock Handle, locking, drivers	stoel, double coil, 1/2 in.	2	15	3752169	
16	61/5310-99-941-7127	DSCR MUT. SELF LOCKIDD,	NF, steel, Cd plated,	2	16	FV50585	
	L79ASC/2510-99-815-6468 L79ASC/2510-99-815-6468	HEMAGDU DOOR, HATCH, VEHICULAR LEVER ASSEMBLY, FRONT	1/2 in. Cront visor	2 1	17 18	FV59629	
1	LV9ASC/2510-99-815-6173 LV9ASC/2510-99-315-6300	FLAT DCOR, HATCH, VEHICULAR LIVER ASSEMBLY, SIDE	rh visor	t t	19	FV55265 FV55630	
	LV9ASC/2510-99-815-0474 LV9ASC/2510-99-315-0299	FLAP DOOR, HATCH, VEHICULAR LEVER ASSEMBLY, SIEE	lh visor	1 1		FV51676 FV59631	-
23 24	LV9ASC/2510-99-815-6275 LV9ASC/2510-99-815-6226	FLAP DCOR, HATCH, VEHICULAR LEVER ASSEMBLY, REAR	th rear	1 1		FV 51675 FV 59632	
25 26	LV9ASC/2510-99-815-6476 LV9ASC/2510-99-815-6247	FLAP DOOR, HATCH, VEHICULAR LEVER ASSEMBLY, REAR	lh rear	1		FV5C729 FV59633	
27	G1/5315-99-943-430	FLAP FIN, GROOVED, HEADLESS	steel, phosphated, GP9,	1		FV50730	
28	LV9ASC/5315-99-815-6235	PEN, STRAIGHT, HEADEE	3/8 in. dia x 1-5/8 in.lg steel, phosphated, 1/2 in.	14	20		Flap hinges
29	G1/5315-99-944-0177	FIN, COTTER, SPLIT	dia x 2-3/4 in. 1g steel, phosphated, 3/32 in.	tG	21	FV50711	
30 31	LV9ASC/FV50712 G1/5310-99-941-0925	SCREW, MACHINE NUT, PLAIN, HEXAGON	dia x 1-1/8 in. 1g adjusting flap UNF, steel, sinc coated.	10 8	22		
32	LV9ASC/2510-99-815-6209	SPREN, MELICAL.	5/16 in.	8	23		
33	LV9ASC/2510-99-815-6237	CCLFRESSION PLUNGER, DETENT	visor control	8 8	24 25	FV 501 55 FV 5071 3	
34	LV9ASC/2510-99-815-6238	LATCH, VISOR FLAP SNAP CATCH		8	26	EV50714	
35	LV9ASC/2510-99-815-6210	SPRING, HELICAL, COMPRESSION	flap handle	8	27	FV50165	
36	LV9ASC/2510-99-815-6211	SEAT, COMPRESSION HELICAL SPRING	flat handle	16	28	FV50166	
37 38	LV9ASC/2510-99-815-6241 LV9ASC/2510-99-815-6248	SEAT, COMPRESSION HELICAL SPRING	flap link	8	29	FV50720	
39	LV9ASC/2510-99-815-6243	SPRING, HELICAL, EXTENSION	flap link	8	30	FV50762	
40	LV9ASC/2510-99-815-6242	SEAT, COMPRESSION, HELICAL SPRING SEAT, COMPRESSION,	rids and rear flaps	6		FV 50722	
41	LV9ASC/2510-99-815-6213	HELICAL SPRING RING, RETAINING	drivers front flat	2 8	31	FV50721	
42 43	LV9ASC/2510-99-815-6212 G1/5315-99-944-0177	PIN, JOINT, LINK CATCH PIN, COTTER, SPLIT	steel, 3/4 in. id steel, phosphated. 3/32 in.	8	32 33	FV50171 FV50168	
44 45	LV9ASC/2510-99-815-6239	LEVER ASSEMBLY, STUD	dia x 1-1/8 in. 1g	8 3	34	FV 50718	
45 46 47	LV9ASC/2510-99-815-6240 LV9ASC/2510-99-815-6245 LV9ASC/2510-99-815-6244	LEVER ASSEMBLY, STUD LINK, SOLID, VISGR PLAP LINK, SOLID, VISOR FLAP	side visors rear lockouts and front	3 4	% %	FV 50719 FV 50724	
48	G1/5315-99-942-3582	PIN, GROOVED, HEADLESS	visor steel, phosphated, 3/16 in.	4	37	FV 50723	
49	LV9ASC/FV50172	PIN, JOINT, VISOR FLAP	dia x 7/8 in. 1g	4	38		
50	61/5315-99-944-0177	PIN, COTTER, SPLIT	steel, phosphated, 3/32 in. dia x 1-1/8 in. 1g	8	39		_

e)

 \bigcirc

 \bigcirc

Item No.	Catalogue Number	Item Name	Item Description	No. Off	Plate Ref.	Drawing No.	Remarks
1 2		HULL FITTINGS - Contd DRIVERS HATCH AND VISC? -			H 2		
1	LV9ASC/2510-99-815-6249	Contd SPRIDG, HELICAL,					
4	LV9ASC/2510-99-815-6277	EXTENSION HANDLE, LOCKING,	flap operating	<u>.</u>	40	FV50763	
5	LV9ASC/2510-99-815-6276	PERISCOPE HANDLE, LOCKING,	rh	•	41	FV51314	
6	LV9ASC/5305-99-815-6207	FERISCOFE SCREM, SET	1h UNF, steel, ch hd, slotted,	•	42	FV51313	
78	LV9ASC/2510-99-815-6208 LV9ASC/2510-99-815-6200	PLUNCER, DETENT SFRING, HELICAL,	1/4 in. x 1/2 in.	theth	43	FV50152 FV50153	3
9	LV9ASC/4730-99-815-6264	COMPRESSION PLUG, SCREWED	UNF, stael, slotted, 5/8 in.	- 10	-5	FV4703	
10	LV9ASC/5310-99-815-6338	WASHER, LOCK	x 5/8 in. steel, double coil, 1/2 in.	111	46	FV51193	
11	LV9ASC/2510-99-815-6231	HANDLE, LOCKING,	īd	-	4-	FV52169	3
12	G1/5310-99-941-7127	DRIVERS FLAP NUT, SELF-LOCKING,	UNF, steel, Cd plates.	·	31	FV50586	front vicor
13	LV9ASC/2510-99-815-6342	HEXACON SCREEN ASSEMBLY	nylon insert, 1/2 in. W/glass block		-19	FV55121)2 hull
-4	LV9ASC/2510-99-815-6339	CASING, SIDE VISOR					/ spare
15	LVENT1/8305-39-802-2205	SCREEN FELT, MOOL, COMFRESSED	1/8 in. thk	10		FV35**8	
•6	LV58M/TL2776	BLOCK, TRIPLEX	7 in. w z 3-1/4 in. 1g z	104			
17	LV9ASC/2510-99-815-6216	PANEL, TRANSPARENT,	3/4 in. thk	. n.			
18	LVENT:/E305-99-802-2206	VISOR SCREEN FELT, NOOL, SCHPRESSED	t/4 in. the	: 35 797		F750221	
:G	LV9ASC/2510-99-815-6340	PLAIN, STRIP, SIDE VIEOR SCREEN		3		FV55113	
20	LVPASC/2510-99-815-6341	STRIP, TAPPED, VISOR CASLIG		۔ د		FV55120	
1.	01/5305-39-941-1749		UNF, steel, cok hd, tinc coated, 1/4 in. x 5/8 in.	41			
22 P2 F2	NF LV9ASC/FV58403 LV9ASC/2510-99-815-6413	NINDSCREEN ASSEMBLY WINDSCREEN FRAME ASSEMBLY		-		F 79929	
25	G1/5305-99-941-7941	WIRDSCREEN SCREW, TAPPING, THREAD	steel, rihd, flat point	•		F759256	
36	LV9ASC/2510-99-815-6316	FORMING BRACKET, WEIDECREEN	Cd plated, no.4 x 3/16 in.	14		FV5 795	
27 8 9	LV9ASC/2510-39-815-6397	FLOOR PLATES AND COVERS - TURNEL, PROFELLOR SHAFT,			H1		
30	LV9ASC/2510-99-815-6398	RIGHT TURNEL, FROPELLOR SHAFT,		్	-	F759169	
31 32	G1/5310-99-941-8634 G1/5310-99-941-3524	LEFT WASHER, FLAT NUT, SELF-LOCKING, HEXAGON	steel, sinc costed, 1/4 in. UNF, steel, nylon insert,	20	8	FV5917*) Tunnelste
33 34	LV9ASC/2510-99-815-6390 G1/5310-99-943-8479	FLOCR, FALSE, DRIVERS WASHER, LOCK	zinc coated, 1/4 in. steel, int, flat, zinc	20	a,	FV59024	(kull
35	61/5305-39-941-7062	SCREW, MACHINE	coated, 1/4 in. UNF, steel, hex hd, zinc	3			Driver plate
36 37	LV9ASC/2510-99-815-6400 LV9ASC/5305-99-815-6225	FLOOR PLATE, HULL, LEFT SCREM, SET	coated, 1/4 in. x 3/8 in. UNF, steel, hex hd, dog	- 10	11	FV59174) } { Early type
8 9 9 9 9	LV9ASC/2510-99-815-6383 LV9ASC/2510-99-815-6382 G1/5310-99-941-8634	TREAD, METALLIC, NONSKID TREAD, METALLIC, NONSKID WASHER, FLAT	point, Cd plated, 1/4 in.x 3/4 in. rh lh steel, int, flat, zinc	0	10 1.1	FV58397 FV55396	bodier
41	G1/5305-99-941-6543	SCREM, MACHINE	coated, 1/4 in. UNF, steel, her hd.zinc	•7			
42	LV9ASC/2520-99-815-6403	COVER, PLATE, ACCESS	coated, 1/4 in. x 3/4 in.	10 1	12	FV59179	
43 44	G1/5310-99-941-8385 G1/5305-99-941-6546	WASHER, FLAT SCREW, MACHINE	steel, zinc coated, 5/16 in. UNF, steel, hex hd, zinc	2			W/T carrier
45	01/XUS3055R	SCREW, MACHINE	coated, 5/15 in. x 3/4 in. UNF, steel csk hd, slotted, zinc coated, 5/16 in. x 5/8 in.	2) Transmis-

0	Item No.	Catalogue Number	Item Name	Item Description	No. Off	Piste Ref.	Drawing No.	Remarks
	1 2	LV9ASC/2520-99-815-6369	FLOOR PLATES AND COVERS - Contd COVER, TRANSFER BOX AND			ні		
	3	LV9ASC/2520-99-815-6370	MAINSHAFT COVER, TRANSFER BOX AND	rh	1	13	FV 58289	
	4	G1/5305-99-941-0696	MAINSHAFT SCREW, MACHINE	lh UNC, steel, hex hd, zinc	1	14	FV58291	Cover to
	5	G1/GA19171	WASHER, LOCE	coated, 5/16 in. x 1/2 in. steel, int, flat, sinc	2			gear case
	6	G1/5305-99-941-7063	SCREW, MAUHINE	coated, 5/16 in. URF, steel, hex hd, sinc	4			Covers to front supports
	7	G1/5310-99-943-8479	WASHER, LOCK	coated, 5/16 in. x 1/2 in. steel, int, flat, sinc	2) Covers to
	8	G1/5305-99-941-6284	SCREW, MACHINE	Coated, 1/4 in. UNF, steel, hex hd, zinc	4			seat and
	9	LV9ASC/2520-99-815-6371 G1/G&19171	COVER, TRANSFER BOX, SENTRE WASHER, LOSE	coated, 1/4 in. x 1/2 in. steel, int. flat, sinc	4	15	FV58293	<pre>>top rail > Zenet =late</pre>
	11	G1/5305-99-941-6546	SCREW. MACHINE	coated, 5/16 in. INF steel, hex hd, sinc	4			{ Front plate
	12 13	LV9ASC/2510-99-815-6401 G1/GA19171	SUFFORT ASSEMBLY, FRONT WASHER, LOCK	coated, 5/16 in. x 3/4 in. steel, int, flat, sinc	4	16	EV 59175	<pre>{ case } Front</pre>
-	14	G1/5305-99-941-7060	SCREW, MACHINE	coated, 5/16 in. UNC, steel, hex hd, sinc	2			support to
10	15	LV9ASC/2510-99-815-6402	REAR SUPPORT AND CABLE TRAY ASSEMBLY	coated, 5/16 in. x 5/8 in.	2) 5000 5000
10	16	G1/GA19171	WASHER, LOOK	steel, int, flat, zinc	1	17	FV59177) Bear
	17	c1/5305-99-941-0700	SCREW, MACHINE	Coated, 5/16 in. "NC, steel, hex hd, sinc coated, 5/16 in. x 1 in.	4 4			Sear case
	19		WINGS AND FITTINGS -					
	20 21	NP LV9ASC/2510-99-804-3452	REAR WING ASSEMBLY MUDGUARD, VEHICULAR	<u>15</u>	1	18	FV542128 FV542124	
	22 23 24 25	LV9ASC/2510-99-804-3454 LV9ASC/2510-99-804-3455 LV9ASC/2540-99-802-6405	STAY, VEHICLE MUDGUARD STAY, VEHICLE MUDGUARD DEE PIECE	forward upper steel, 1/4 in. dia x 2 in.1g	1 2 8		FV58078 FV58073 FV52736	
	26 27 28 29 30 31	NP LV9ASC/2510-99-804-3453 LV9ASC/2510-99-804-3455 LV9ASC/2510-99-804-3455 LV9ASC/2510-99-804-3456 LV9ASC/2510-99-802-6405	REAR WING ASSEMBLY MUDGUARD, VEHICULAR STAY, VEHICLE MUDGUARD STAY, VEHICLE MUDGUARD STAY, VEHICLE MUDGUARD DEE PIECE	rh Forward upper rear steel, 1/4 in. dia x 2 in.1g	1 1 2 1 4	.19	77542129 77542125 7758078 7758073 7758079 7758079 7752736	
(32 33 34 35 36 37 39 39	NP LV9ASC/2510-99-804-34.02 LV9ASC/2510-99-804-34.03 LV9ASC/2510-99-804-34.04 LV9ASC/2510-99-804-34.05 LV9ASC/2510-99-804-34.05 LV9ASC/2510-99-804-34.05	FRONT WING ASSEMBLY MUDGUARD VENICULAR STAY, VENICLE MUDGUARD STAY, VENICLE MUDGUARD STAY, VENICLE MUDGUARD STAY, VENICLE MUDGUARD PLATFORM ASSEMBLY,	rh forward centre upper lower	1 1 1 1 1	20	FV542131 FV542127 FV58207 FV58210 FV58073 FV58074	
	40		HEADLAUP		1		FV55469	
C	41 42 43 44	NP LV9ASC/2510-99-804-3451 LV9ASC/2510-99-804-3455 LV9ASC/2510-99-804-3455 LV9ASC/2510-99-804-3406	FRONT WING ASSEMBLY MUDGUARD VEHICULAR STAY, VEHICLE MUDGUARD	lh upper	1 1 1	21	FV542130 FV542126 FV58073	
	45	G1/5310-99-941-8685 G1/5310-99-943-4299	PLATFORM ASSEMBLY, HEADLAMP WASHER, PLAT MUT, SELF-LOCKING HEXAGON	steel, zinc coated, 3/8 in. UNP, steel, mylon insert,	1 11		FV 55469) Platform
	47 48	G1/5310-99-941-8386 G1/5310-99-941-3525	WASHER, PLAT NUT, SELP-LOCKING HEXAGON	thick, zinc coated, 3/8 in. steel, zinc coated, 5/16 in. UNF, steel, nylon, thick,	11 39) mudguard Wudguard to
		LV6NT 3/2540-99-803-0704 LV6NT 3/44106	MIRROR ASSEMBLY, REAR VIEW	=inc coated, 5/16 in. rh	39 1		FV 58 368)hull
		LV6HT3/2540-99-803-0703	MIRROR, OBLONG, CONVEX MIRROR ASSEVBLY, REAR VIEW	1h	1 1		PV 58369	
		LV6MT3/44106 G1/5305-99-941-6535	MIRROR OBLONG, CONVEX SCREW, MACHINE	UNF, steel, cak hd, zinc	1			5
	54	61/5310-99-941-3524	NUT, SELP-LOCKING, HEXAGON	coated, 1/4 in. x 3/4 in. UNF, steel, mylon insert, zinc coated, 1/4 in.	4) Mirrors to) front wings
	55 56		ROOF COVER AND FITTINGS -		ŕ			′ ¥0≘ta≞1/1
	58	LV9ASC/FV51594	COVER, ROOP COVER, CANVAS		1		FV 59 318	
		H2/HB0342 G1/GA15108	CANVAS EYELET	white, 40 in. brass, size B	1) as			
X		H2/4020-99-942-5027	ROPE	manilla, 1 in.) req			

1168 10.	Catalogue Number	Item Name	Item Description	No. Off	Plate Ref.	Drawing No.	Remarks	(
123	LV9ASC/2510-99-815-6380 LV9ASC/2510-99-815-6381 G1/5306-99-941-0313	ROOF COVER AND FITTINGS -Contd PLATE ASSEMBLY, HULL ROOD PLATE, HULL ROOF BOLT, MACHINE	front rear UNF, steel, hex h_, zinc	1		PV 58383 PV 58386	2	
	G1/5305-99-941-0541	SCREW, MACHINE	coated, 3/8 in. x 1-1/2in. UNF, steel, hex hd, zinc coated, 3/8 in. x 1 in.	2			Roof plates	
5	G1/5310-99-120-2521	WASHER, LOCK	steel, int, flat, zinc coated, 3/8 in.	12			Š	
7 8 9 0 1 2	LV9ASC/FV51522 LV9ASC/FV5152L LV9ASC/FV51526 LV9ASC/FV51527 LV9ASC/FV51529 G1/5310-99-120-2521	STRIP, SEALING, FRONT STRIP, SEALING, SIDE STRIP, SEALING, REAR LIGHT STRIP, SEALING, REAR LEFT STRIP, SEALING, REAR CENTPE WASHER, LOCK	steel, int, flat, finc coated, 1/8 in.	4 2 1 1 2 18			Sealing	
3	G1/5310-99-941-0915	NUT, PLAIN, HEXAGON	UNF, steel, hex hd, sinc coated, 3/8 in.	18			strips to	
4	EV9ASC/2510-99-815-6289	BRACKET ASSEMBLY, SUPPORT, CANVAS ROOF		2		FV51515		
15	G1/5310-99-120-2521	WASHER, LOCK	steel, int, flat, zinc coated, 1/8 in.	4			Support	
16	G1/5305-99-941-6181	SCREW, MACHINE	UNF, steel, csk hex hd, sinc coated, 3/8 in. x 1 in.	4			Sto hull	
17	LV9ASC/2510-99-815-6287	SUPPORT ASSEMBLY, CANVAS ROOF	2007	1		FV 51 510		
18	179ASC/2510-99-815-6288	SUPFORT AND RING ASSEMBLY, CANVAS ROOF		1		FV51514		(
19 20 21 22 23 24	NP LV 6NT 1 3/2540-99-808-8026 LV 6NT 1 3/2540-99-808-8027 LV 6NT 1 3/2540-99-808-8024	SEAT, DRIVERS SEAT, INDIVIDUAL BACK REST, INDIVIDUAL SEAT BACK REST, INDIVIDUAL	₩/o backrest adjustable	1 1 1		FV 59512		
25 26 27 28	LV6MT1 3/2540-99-808-8025 LV6MT1 3/CHRX7676 LV6MT1 3/CHRX7677 LV6MT1 3/CHR6236	SEAT CUSHION, SEAT, VEHICULAR RAIL, FLOOR, RATCHET RAIL, FLOOR, PLAIN SPINDLE, VERTICAL, ADJUSTMENT	cushion	1 1 1 1 1 1 1	1 4 5 7			
29 30	LV6NT1 3/CE16226 G1/5305-99-941-051 3	TUBE, SEAT, VERTICAL BORET, MACHINE	UNF, steel, hex hd, zinc	1	14			
31	G1/5310-99-741-352L	NUT, SELF-LOCKING, HEXAGON	coated, 1/4 in. x 3/4 in. UNF, steel, nylon insert,	4	15			
32	G1/5305-99-941-1883	SCREW, MACHINE	zinc conted, 1/4 in. UNP, steel, fillister hd, zinc conted, 1/4 in. x	4				
33	61/5310-99-943-8479	WASHER, LOCK	1/2 in. steel, int, flat, zinc	5	21			
34	G1/5310-99-941-0924	NUT, PLAIN, HEXAGON	coated, 1/4 in. UNF, steel, zinc coated,	4	22) Pan to seat	
35	LV6MT1 3/2540-99-808-71 50	LEVER, ADJUSTING, VEHICULAR	1/4 in.	4	23		ľ	
36 37	LV6MT13/2540-99-808-7087 G1/5305-99-941-1885	SEAT	UNF, steel, fillister hd, zinc coated, 1/4 in. x	1	24)) Lever to	(
58	G1/5310-99-941-3524	NUT, SELF-LOCKING, HEXAGON	3/4 in. UNF, steel, nylon insert, sinc coated, 1/4 in.		27 28	1) slide)	
39	G1/5310-99-941-3523	NUT, SELF-LOCKING, HELAGON	UNF, steel, nylon, insert, zinc coated, 5/16 in.	4			Drivers seat to floor	
40 41 43 45	LV9ASC/25L0-99-815-7264 LV6MT13/CHRY1L825 LV6MT13/CHR7262 LV6MT13/CHRZ7271 LV6MT13/CHRZ7271 LV6MT13/CHRZ6777	SEAT, INDIVIDUAL RAIL, FLOOR CHANNEL, SLIDE SPINNER, NUT AND TUBE SPINDLE, VERTICAL, SEAT ADJUSTMENT	gunners	1 2 1 1	1 9 12 13	6 FV 59458	¢	
46 47 48	LV6MT13/2540-99-808-7159 LV6MT13/2540-99-808-7087 G1/5305-99-941-1885	LEVER, CONTROL, HAND	UNF, steel, fillister hd, zinc coated, 1/4 in. x 3/4 in.	1	14 15 16))) Lever to slide	e
49	G1/5310-99-941-3524	NUT, SELF-LOCKING, HEXAGON	UNF, steel, nylon insert, sinc coated, 1/4 in.	1	17		B	
50	LV6HT13/CHNZ12726	CATCH, SPINNER		1	22			

.

Item No.	Catalogue Number	Item Name	Item Description	No. Off	Plate Ref.	Drawing No.	Remarks
1					H4		
23	G1/5305-99-941-1882	SEAT, INDIVIDUAL - Contd SCREW, MACHINE	WNF, steel, fillister hd, zinc coated, 1/4 in. x 3/8 in.	2)) Spinner) bracket
4	LV6HT13/5510-99-941-3524	NUT, SELF-LOCKING, HEXAGON	MF, steel, nylon insert, zinc coated, 1/4 in.	2			to seat frame
5	LV6MT13/2540-99-808-7165	SPRING, HELICAL, TORSION WASHER, LOCK	steel, int, flat, 3A, no. 3	1	24)Spinner
7	G1/5310-99-434-9351 G1/5305-99-941-6854	SCREW, MACHETE	BA, steel, rd hd, Cd plated, no. 4 x 1/2 in.	1)spring to)lover
8	G1/5305-99-941-1751	SCREW, MACHINE	WF, steel, csk hd, slotted, zinc coated, 1/4 in. x 7/8 in.	2))) Stop to
9	G1/5310-99-941-3524	HUT, SELF-LOCKING, HEXAGON	URF, steel, mylon insert, zirc coated, 1/4 in.	2			j seat frame
10	G1/5305-99-941-1751	SCREW, MACHINE	UNF, steel, csk hd, slotted, zinc coated, 1/4 in. x))High bracker
11	G1/5310-99-941-3524	NUT, SELF-LOCKENG, HEXAGON	7/8 in. UNF, steel, nylon insert, zinc coated, 1/4 in.	4)to cross-)member)
12	G1/5310-99-941-3902	NUT, PLATI, HEXAGON	WIF, steel, lock, zinc coated, 1/4 in.	1	28) Connecting
14	LV6:113/2540-99-808-7169 LV6:113/2540-99-808-7089 G1/5315-99-942-3568		centre steel, GP1, phosphated,	1 2	30 32		
	G1/5310- 9 9-941-3524	NUT, SELF-LOOKING, HEXAGON	1/2 in. dia x 1-1/8 in. 15 UFF, steel, nylon insert, zinc coated, 1/4 in.	1 2			
	LV6:113/2540-99-808-7227 LV6:113/2540-99-808-7228	SPRENG, MAIN LIFT, GUINERS	main left front	1 1	33 34		
19	G1/5315-99-942-3565	SEAT, REAR PII, GROOVED, HEADLESS	steel, GP1, phosphated, 1/8 in. dia x 3/4 in. 15	2	24) Bracket) to block
20 21		oushion, guiners sent screv, machine	UTF, steel, cck hd, slotted, zinc coated, 1/4 in. x 5/8 in.		35) Bunners) seat to) hull
22	61/5310-99-101-0187	BASE PLATE ASSEMBLY MASHER, LOCK	steel, int, flat, sinc	4		FV857466	1 2212
24	G1/5305-99-941-0696	SCREW, MACHINE	coared, 5/16 in. UNF, steel, hex hd, zinc coared, 5/16 in. x 1/2 in.	4			
25	LV9ASC/2540-99-815-7248	BRACKET ASSFABLY, SEAT	rh	2		FV55516	
26	LV9ASC/2540-99-815-7249	ERACKET ASSEMBLY, SEAT SUPPORT	1h	2		FV55517	
27	G1/5310-99-120-2521	WASHER, LOCK	steel, int, flat, tinc coated, 3/8 in.	3)) Erackets to
1 I	G1/5310-99-941-0915	HUT, PLAIN, HEXAGON	UNF, steel, zinc coated, 3/8 in.	3	d.) escape door
30	LV9ASC/2540-99-815-7263 LV9ASC/2540-99-815-7253 G1/5320-99-433-2437	SEAT, ENDIVIDUAL CUSHION, SEAT, VENICULAR RIVET, SOLID	Gunner's side steel, boss hd, 1/4 in. dia	2 2)12: 1 and)13: 1/1
32	LV9ASC/5315-99-815-7238	PIN, STRAIGHT, HEADED	x 1-1/4 in. 15 steel, phosphated, 1/2 in.	4			
33	G1/5315-99-944-0177	PIN, COTTER, SPLET	dia x 51/64 in. 1g steel, phosphated, 5/32 in.	4		FV51432	
34 35	LV9ASC/2540-99-815-7237 G1/5310-99-943-8479	CLIP, SEAT, SIPE GUNNERS WASHER, LOCK	dia x 1 in. lg steel, int, flat, zinc	4 4		FV51425	,
36	G1/5310-99-941-0913	IDT, PLAES, HEMAGON	coated, 1/4 in. WIF, steel, zinc coated, 1/4 in.	4) Clip to) escape door
37 36	LV61113/2540-99-217-1706	SEAT, INDIVIDIAL	···	1	H5 1-45	44250) <u>Fallan</u>) Sleigh and
39	LV6:E13/2540-99-817-6742		1.25 in. w x 8.7 in. 1g x		I) Cheston
40	LV6H213/2540-99-817-6741		0.5 in. h 9.1 in. w x 15.25 in. 1g x	2		44256	Ś
41	G1/5305-99-941-0512	HIDIVIDUAL SCREW, MACHEIE	1.2 in. h UNF, steel, hex hd, zinc coated, 1/4 in. x	1	2	44251	Alternative
42	G1/5306-99-941-0284	BOLT, MACHERE	5/8 in. 15 WF, steel, hex hd, zinc coated, 1/4 in. x 1-1/2 in. 15	6	4) on 22k 4
		-					
		L	1		1	1	F

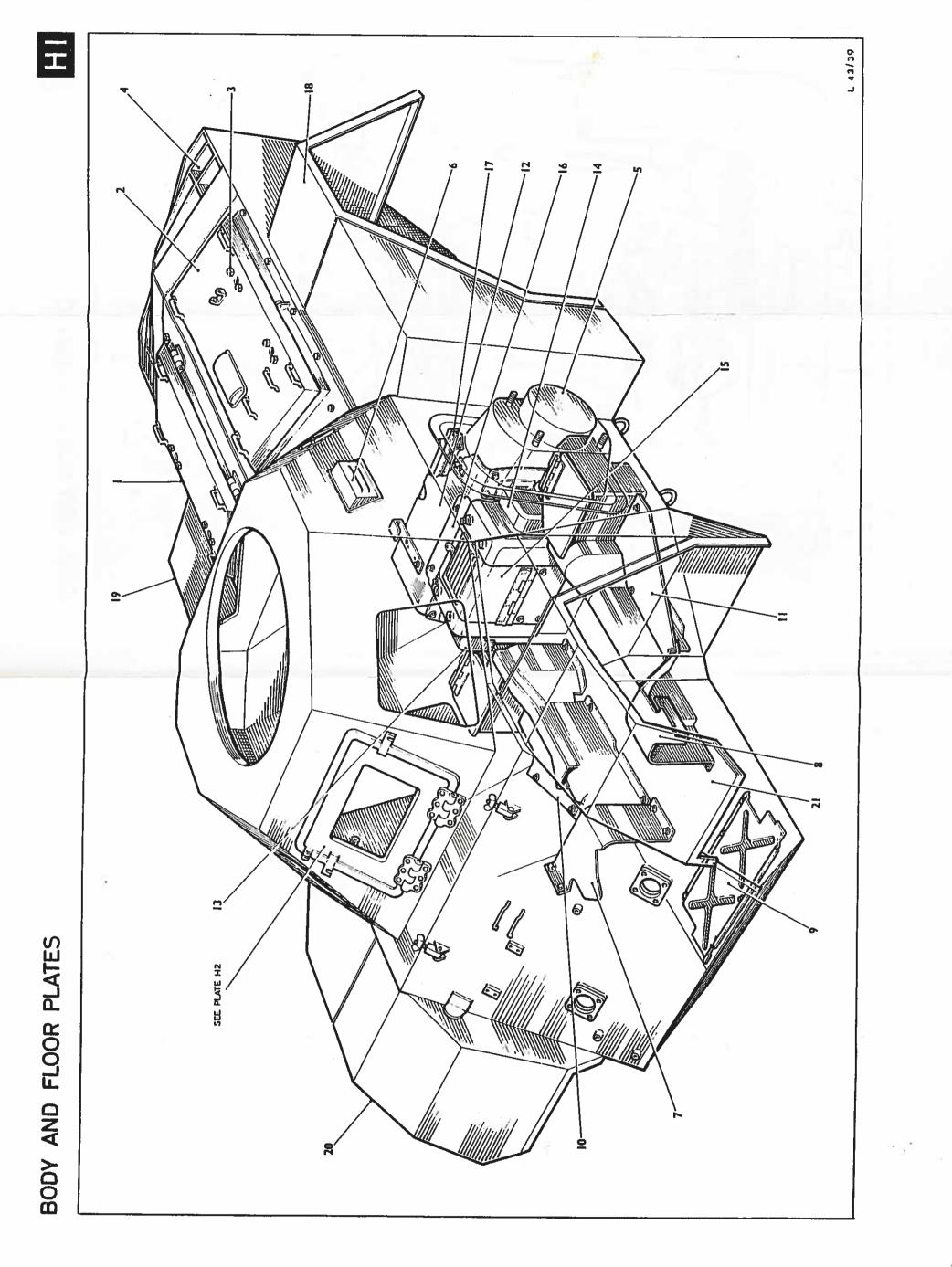
U.

Iten No.	Catalogue Number	Item Name	Item Description	No. Off	Plate Ref.	Drewing No.	Remarks
1 2 3	G1/5310-99-941-8634	SEAT, INDIVIDUAL - Contd WASHER, FLAT NUT, FLAIN, HEXAGON	steel, zinc coated, 1/4 in. UNF, steel, zinc coated,	8	H5 6)
4 56	G1/5310-99-941-0924 G1/5310-99-941-8635 LV6MT1/5360-99-817-6743	WASHER, FLAT SPRING, HELICAL, EXTENSION	1/4 in. steel, zinc coated, 3/8 in. steel, 0.75 in. od x 4.583 in. free lg,	3 12	7 11)))
7		WASHER, FLAT	hook ends plastics, push on type, rd shape steel, zinc coated, 5/16 in.	2 1 8	15 18	44268 43365)))
9	IV6MT1/5360-99-817-6744	SPRING, HELICAL, EXTENSION SHAFT, ASSEMBLY	steel, 0.913 in. od x 10.663 in. free 15, hook ends	2	25 26-28	442Ê0 44656)Alternative)to FV59458 [.])on 14:4)
11		HRACKET SCREW		1	27 28	44281	2
13			plastics, screw on type, rd shape	1	35	40347)
14		CUSHION, SEAT, VEHICULAR BOLT, MACHINE	black triz, board ztg, 4 fixing auts URF, steel, hex hd, zinc	1	4 2	44292	
15	G1/5306-99-941-0282	BOLL, MACHINE	coated, 1/4 in. x 1=1/4 in. 1g	4	43		j j
16 17		HARNESS, SAFETY, VEHICULAR BELL, AUTOMOBILE, SAFETY	seat harness, commander webbing belt and buckle attachment	1		FV857460 FV759447	. 1

0

H8

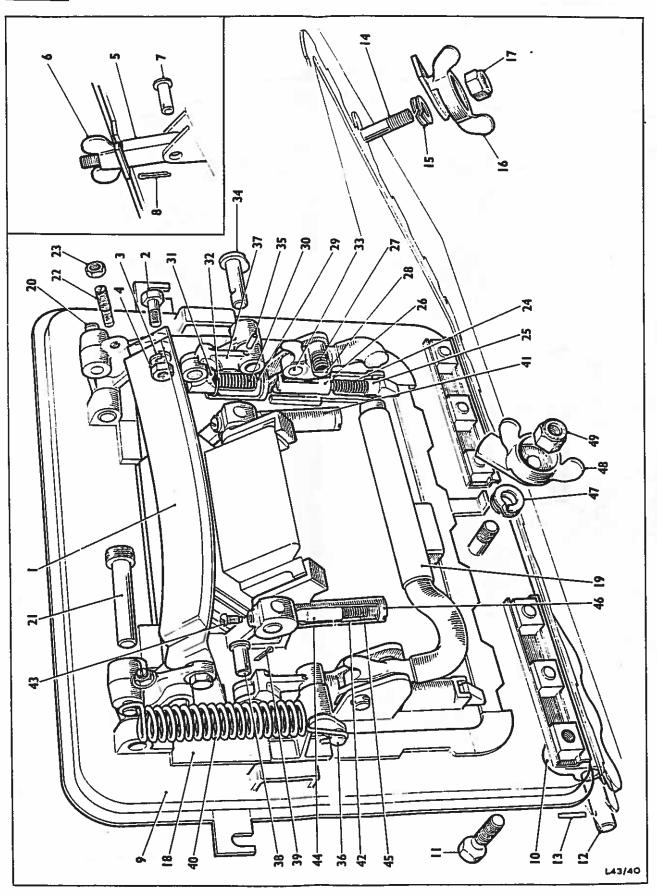
.



0.

H2

DRIVER'S HATCH AND VISOR

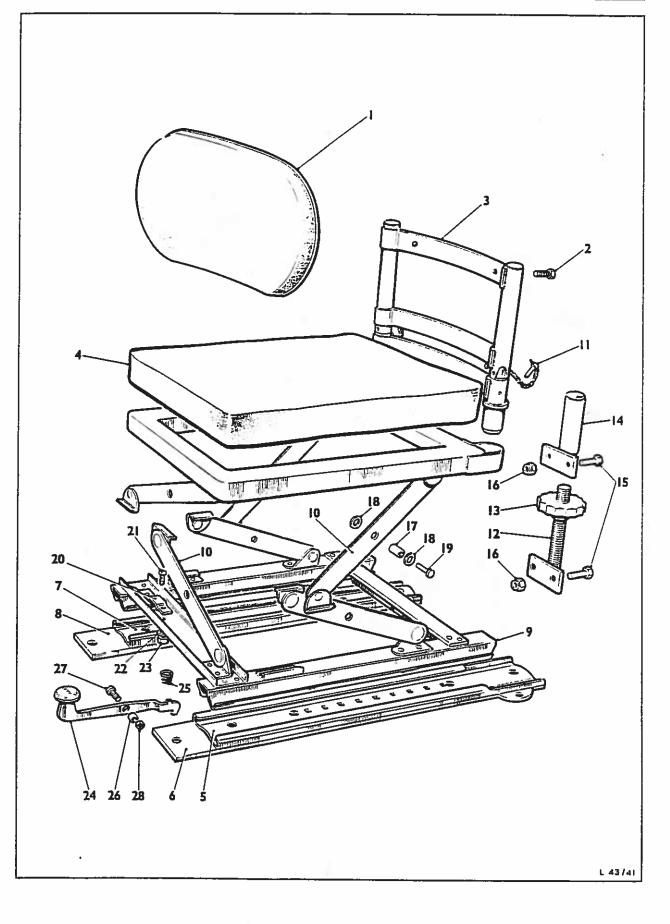


DRIVER'S SEAT

 \bigcirc

0

HЗ

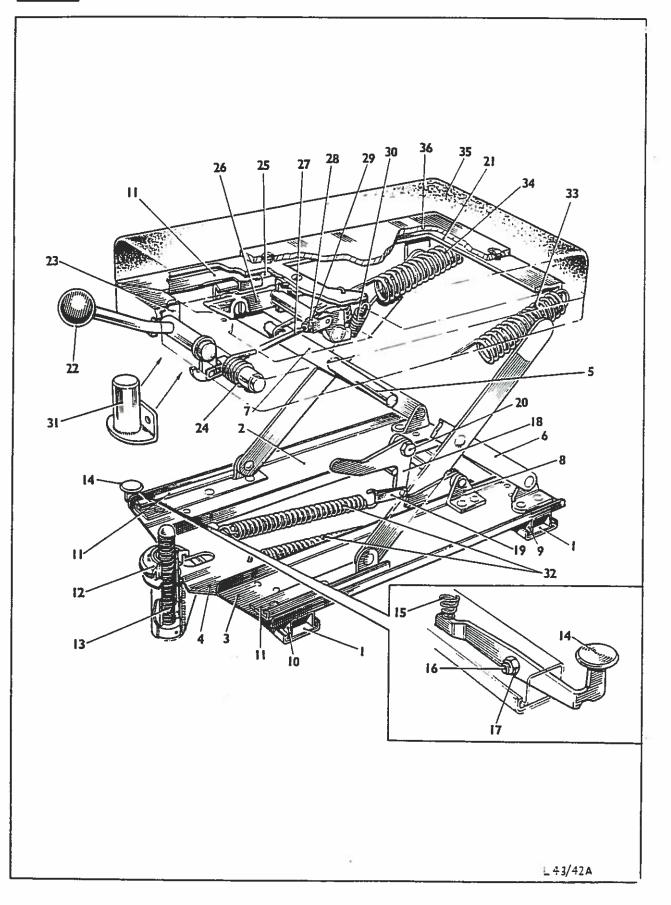


H4

GUNNER'S SEAT

()

O.



GUNNER'S SEAT

0

0

.

H5

